## STUDENT SATISFACTION SURVEY REPORT, 2020-2021

#### **ABOUT THE SURVEY:**

Students of an institution are the core stakeholders and every activity undertaken by the institute is focused on creating a barrier free and favorable environment for excelling in their academics. This survey includes majorly the questionnaire recommended by NAAC. The questionnaire can ask for feedback on a range of topics, including the *classroom experience*, the performance of *administrative functions*, the quality of *extracurriculars* the institution offers. An online student satisfaction survey can be delivered in a variety of ways, but email is often the most effective method.

#### **GUIDELINES FOR STUDENTS:**

- A student will have to respond to all the questions compulsorily with sincere effort and thought.
- Student identity will not be revealed.
- This survey is being conducted by P.B.Siddhartha College of Arts & Science, Vijayawada with the aim to upgrade the quality in higher education.
- Each question has five options and the students are required to choose the most appropriate one.
- Students are required to give answers for the following questions:
- 1. Please confirm this is the first and only time you answer this survey.
- a) Yes b) No
- 2. Age:
- 3. Branch / Department:
- 4. Gender:
- a) Female b) Male c) Transgender
- 5. What degree program are you pursuing now?
- a) Bachelor's b) Master's c) Doctorate d) Other

#### **SURVEY PROCESS:**

- The survey is conducted and reported by Internal Quality Assessment Cell (IQAC) with support of Heads and Coordinators of all the Departments. The Questioners were prepared in the form of Google Form and circulated to all the Departments and then to Students through Coordinators.
- The feedback was taken on different attributes like; *Basic Facilities, Basic Services, Co-curricular* and *Extracurricular Activities*. The responses obtained on these dimensions are compiled into a Spread Sheet, analyzed and Logical Conclusions are drawn there from.
- The Questionnaire consisting of 20 questions and shared to the students and the response are noted and analyzed graphically in terms of percentage. After analysis, results are analyzed by IQAC Team.
- The results of the survey will help the institution to understand both short term and long term needs of the students and initiate remedial action to improve the facilities wherever it is required. The outcome of this survey will provide a base for planning for the future.
- The IQAC sincerely thank all the members of the Management, Principal, and Heads of the Departments & Staff, Coordinators of the Departments for permissions and implementation of the survey. IQAC conveys thanks to the students who have expressed their opinions and/or views sincerely.

## **QUESTIONS ASKED IN QUESTIONNAIRE:**

- 1. How much of the syllabus was covered in the class?
- 2. How well did the teachers prepare for the classes?
- 3. How well were the teachers able to communicate?
- 4. Does the institute take active interest in promoting internship, student exchange, field visit opportunities for students?
- 5. Does the teaching and mentoring process in your institution facilitate you in cognitive, social and emotional growth?
- 6. Is the institution providing multiple opportunities to learn and grow?
- 7. Are the teachers identifying your strengths and encouraging you by providing right level of challenges?
- 8. Do the teachers identify your weaknesses and help you to overcome them?
- 9. Does the institution makes effort to engage students in the monitoring, review and continuous quality improvement of the teaching learning process?
- 10. What percentage of teachers uses ICT Tools such as LCD Projector, Multimedia, etc. while teaching?
- 11. The Teacher's approach to teaching can best be described as

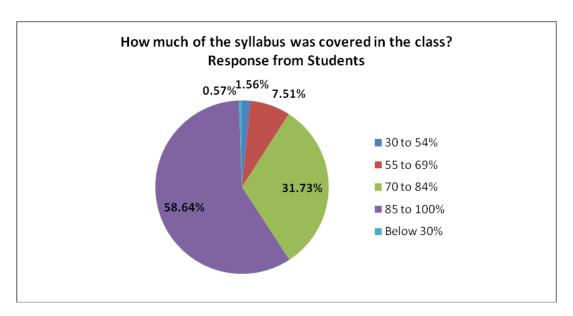
- 12. Fairness of the internal evaluation process by the teachers
- 13. Was your performance in assignments discussed with you?
- 14. Do the teachers inform you about your expected competencies, course outcomes and programme outcomes?
- 15. Your mentor does a necessary follow-up with an assigned task to you.
- 16. Do the teachers illustrate the concepts through examples and applications?
- 17. Does the institute/ teachers use student centric methods, such as experiential learning, participative learning and problem solving methodologies for enhancing learning experiences?
- 18. Do teachers encourage you to participate in extracurricular activities?
- 19. Do the efforts made by the institute/ teachers to inculcate soft skills, life skills and employability skills to make you ready for the world of work?
- 20. Is overall quality of teaching-learning process in your institute is very good?

## **ANALYSIS OF QUESTIONNAIRE:**

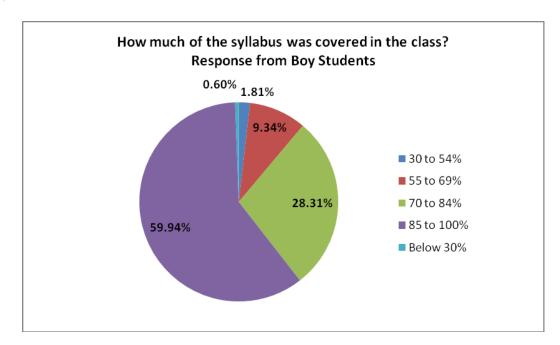
1. How much of the syllabus was covered in the class?

How much of the syllabus was covered in the class?									
Opinions	Boy	%	Girl	%	Total	%			
85 to 100%	199	59.94%	215	57.49%	414	58.64%			
70 to 84%	94	28.31%	130	34.76%	224	31.73%			
55 to 69%	31	9.34%	22	5.88%	53	7.51%			
30 to 54%	6	1.81%	5	1.34%	11	1.56%			
Below 30%	2	0.60%	2	0.53%	4	0.57%			
Total	332	100.00%	374	100.00%	706	100.00%			

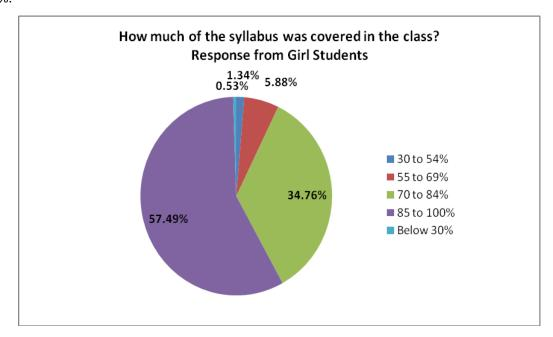
(a) The satisfaction of students in the campus with respect to the question "How much of the syllabus was covered in the class?" is analyzed. The analysis of the survey shows that 58.64% with satisfaction level 85% to 100%, 31.73% with satisfaction level of 70 to 84%, 7.51% with satisfaction level of 55 to 69%, 1.56% with satisfaction level of 30 to 54%, 0.57% with satisfaction level of below 30%.



(b) The satisfaction of boy students in the campus with respect to the question "How much of the syllabus was covered in the class?" is analyzed. The analysis of the survey shows that 59.94% with satisfaction level 85% to 100%, 28.31% with satisfaction level of 70 to 84%, 9.34% with satisfaction level of 55 to 69%, 1.81% with satisfaction level of 30 to 54%, 0.60% with satisfaction level of below 30%.



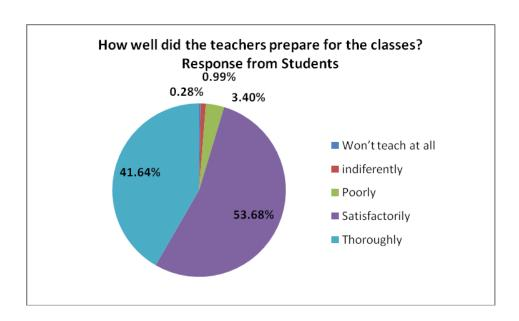
(c) The satisfaction of girl students in the campus with respect to the question "How much of the syllabus was covered in the class?" is analyzed. The analysis of the survey shows that 57.49% with satisfaction level 85% to 100%, 34.76% with satisfaction level of 70 to 84%, 5.88% with satisfaction level of 55 to 69%, 1.34% with satisfaction level of 30 to 54%, 0.53% with satisfaction level of below 30%.



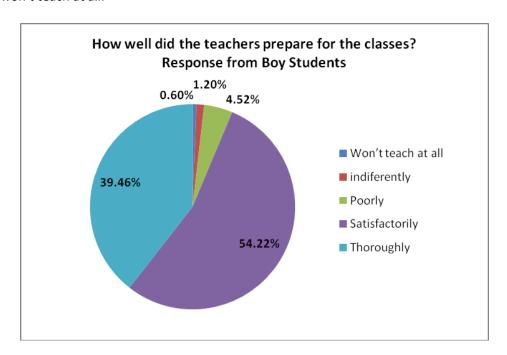
## 2. How well did the teachers prepare for the classes?

How well did the teachers prepare for the classes?									
Opinions	Boy	%	Girl	%	Total	%			
Thoroughly	131	39.46%	163	43.58%	294	41.64%			
Satisfactorily	180	54.22%	199	53.21%	379	53.68%			
Poorly	15	4.52%	9	2.41%	24	3.40%			
Indifferently	4	1.20%	3	0.80%	7	0.99%			
Won't teach at all	2	0.60%	0	0%	2	0.28%			
Total	332	100%	374	100%	706	100%			

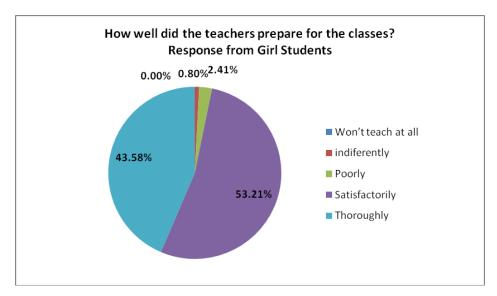
(a) The opinion of students in the campus for the question "How well did the teachers prepare for the classes?" is analyzed. The analysis of survey illustrate that 41.64% are conveyed that the teachers are preparing thoroughly, 53.68% of students conveyed that the teachers are preparing satisfactorily, 3.40% of students conveyed that the teachers are preparing poorly, 0.99% of students are conveyed that the teachers are preparing indifferently, 0.28% of students are conveyed that the teachers are preparing won't teach at all.



(b) The opinion of boy students in the campus for the question "How well did the teachers prepare for the classes?" is analyzed. The analysis of survey illustrate that 39.46% are conveyed that the teachers are preparing thoroughly, 54.22% of students conveyed that the teachers are preparing satisfactorily, 4.52% of students conveyed that the teachers are preparing poorly, 1.20% of students are conveyed that the teachers are preparing differently, 0.60% of students are conveyed that the teachers are preparing won't teach at all.



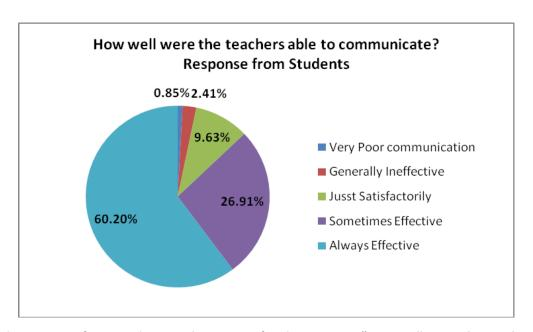
(c) The opinion of girl students in the campus for the question "How well did the teachers prepare for the classes?" is analyzed. The analysis of survey illustrate that 43.58% are conveyed that the teachers are preparing thoroughly, 53.21% of students conveyed that the teachers are preparing satisfactorily, 2.41% of students conveyed that the teachers are preparing poorly, 0.80% of students are conveyed that the teachers are preparing differently, 0.0% of students are conveyed that the teachers are preparing won't teach at all.



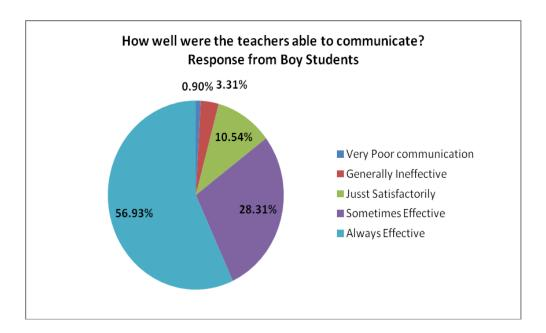
#### 3. How well were the teachers able to communicate?

How well were the teachers able to communicate?								
Opinions	Boy	%	Girl	%	Total	%		
Always effective	189	56.93%	236	63.10%	425	60.20%		
Sometimes effective	94	28.31%	96	25.67%	190	26.91%		
Just satisfactorily	35	10.54%	33	8.82%	68	9.63%		
Generally ineffective	11	3.31%	6	1.60%	17	2.41%		
Very poor communication	3	0.90%	3	0.80%	6	0.85%		
Total	332	100%	374	100%	706	100%		

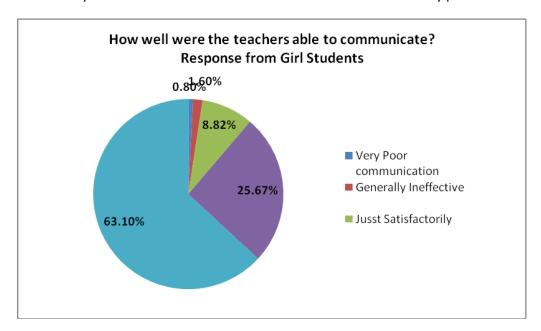
(a) The opinion of students in the campus for the question "How well were the teachers able to communicate?" is analyzed. The analysis of survey shows that 60.20% of students conveyed that the teachers are able to communication Always effectively with students, 26.91% of students conveyed that the teachers are sometimes effective while communicating with students, 9.63% of students conveyed that the communication of teachers with the students are just satisfactorily, 2.41% of students conveyed that the teachers are ineffective while communicating with the students. 0.85% students conveyed that the communication of teaches with students are very poor.



(b) The opinion of Boy students in the campus for the question "How well were the teachers able to communicate?" is analyzed. The analysis of survey shows that 56.93% of students conveyed that the teachers are able to communication effectively with students, 28.31% of students conveyed that the teachers are sometimes effective while communicating with students, 10.54% of students conveyed that the communication of teachers with the students are just satisfactorily, 3.31% of students conveyed that the teachers are ineffective while communicating with the students. 0.90% students conveyed that the communication of teaches with students are very poor.



(c) The opinion of girl students in the campus for the question "How well were the teachers able to communicate?" is analyzed. The analysis of survey shows that 63.10% of students conveyed that the teachers are able to communication effectively with students, 25.67% of students conveyed that the teachers are sometimes effective while communicating with students, 8.82% of students conveyed that the communication of teachers with the students are just satisfactorily, 1.60% of students conveyed that the teachers are ineffective while communicating with the students. 0.80% students conveyed that the communication of teaches with students are very poor.

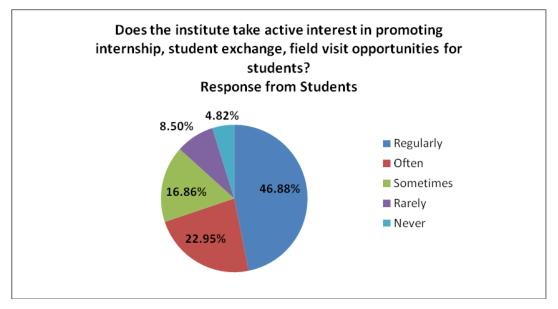


4. Does the institute take active interest in promoting internship, student exchange, field visit opportunities for students?

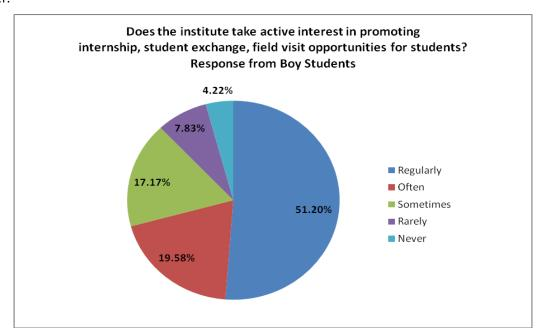
Does the institute take active interest in promoting internship, student exchange, field visit opportunities for students?								
Opinions	Boy	%	Girl	%	Total	%		
Regularly	170	51.20%	161	43.05%	331	46.88%		
Often	65 19.58% 97 25.94% 162 22.95%							
Sometimes	57	17.17%	62	16.58%	119	16.86%		
Rarely	26	7.83%	34	9.09%	60	8.50%		
Never	14	4.22%	20	5.35%	34	4.82%		
Total	332	100%	374	100%	706	100%		

(a) The view of students in the institution for the question "Does the institute take active interest in promoting internship, student exchange, field visit opportunities for students?" is analyzed. The analysis of survey shows that 46.88% of students express that the institute takes active interest in promoting internship, student exchange, field visit opportunities for students regularly , 22.95% of students express that the institute takes active interest in promoting internship, student exchange, field visit opportunities for students often, 16.86% of students express that the institute takes active interest in promoting internship, student exchange, field visit opportunities for students sometimes, 8.50% of students express that the institute takes active interest in promoting internship, student

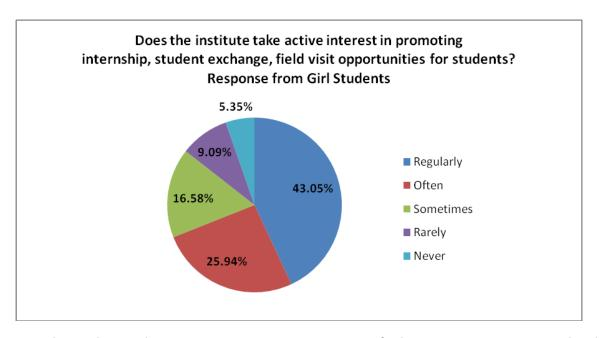
exchange, field visit opportunities for students rarely, 4.82% of students express that the institute takes active interest in promoting internship, student exchange, field visit opportunities for students never.



(b) The view of boy students in the institution for the question "Does the institute take active interest in promoting internship, student exchange, field visit opportunities for students?" is analyzed. The analysis of survey shows that 51.20% of students express that the institute takes active interest in promoting internship, student exchange, field visit opportunities for students regularly, 19.58% of students express that the institute takes active interest in promoting internship, student exchange, field visit opportunities for students often, 17.17% of students express that the institute takes active interest in promoting internship, student exchange, field visit opportunities for students sometimes, 7.83% of students express that the institute takes active interest in promoting internship, student exchange, field visit opportunities for students rarely, 4.22% of students express that the institute takes active interest in promoting internship, student exchange, field visit opportunities for students never.



(c) The view of girl students in the institution for the question "Does the institute take active interest in promoting internship, student exchange, field visit opportunities for students?" is analyzed. The analysis of survey shows that 43.05% of students express that the institute takes active interest in promoting internship, student exchange, field visit opportunities for students regularly , 25.94% of students express that the institute takes active interest in promoting internship, student exchange, field visit opportunities for students often, 16.58% of students express that the institute takes active interest in promoting internship, student exchange, field visit opportunities for students sometimes, 9.09% of students express that the institute takes active interest in promoting internship, student exchange, field visit opportunities for students rarely, 5.35% of students express that the institute takes active interest in promoting internship, student exchange, field visit opportunities for students never.

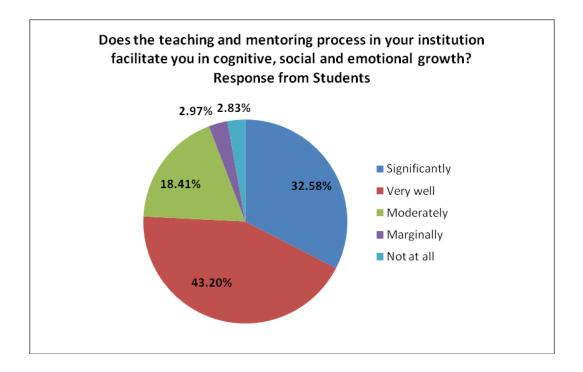


5. Does the teaching and mentoring process in your institution facilitate you in cognitive, social and emotional growth?

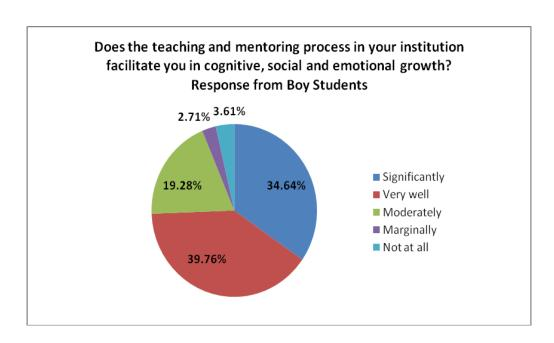
Does the teaching and mentoring process in your institution facilitate you in cognitive, social and emotional growth?								
Opinions	Boy	%	Girl	%	Total	%		
Significantly	115	34.64%	115	30.75%	230	32.58%		
Very well	132   39.76%   173   46.26%   305   43.20%							
Moderately	64	19.28%	66	17.65%	130	18.41%		
Marginally	9	2.71%	12	3.21%	21	2.97%		
Not at all	12 3.61% 8 2.14% 20 2.83%							
Total	332	100%	374	100%	706	100%		

(a) The opinion of students in the institution for the question "Does the teaching and mentoring process in your institution facilitate you in cognitive, social and emotional growth?" is analyzed.

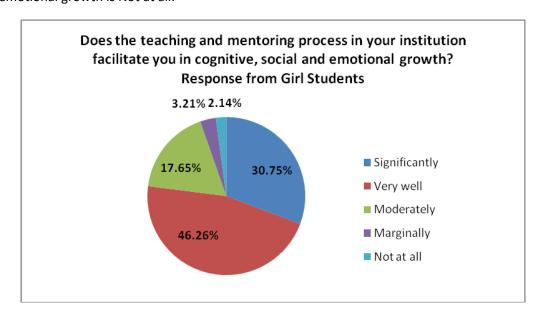
The analysis of survey shows that 32.58% of students express that the teaching and mentoring process in your institution facilitate you in cognitive, social and emotional growth is Significantly, 43.20% of students express that the teaching and mentoring process in your institution facilitate you in cognitive, social and emotional growth is Very well, 18.41% of students express that the teaching and mentoring process in your institution facilitate you in cognitive, social and emotional growth is Moderately, 2.97% of students express that the teaching and mentoring process in your institution facilitate you in cognitive, social and emotional growth is Marginally, 2.83% of students express that the teaching and mentoring process in your institution facilitate you in cognitive, social and emotional growth is Not at all.



(b) The opinion of boy students in the institution for the question "Does the teaching and mentoring process in your institution facilitate you in cognitive, social and emotional growth?" is analyzed. The analysis of survey shows that 34.64% of students express that the teaching and mentoring process in your institution facilitate you in cognitive, social and emotional growth is Significantly, 39.76% of students express that the teaching and mentoring process in your institution facilitate you in cognitive, social and emotional growth is Very well, 19.28% of students express that the teaching and mentoring process in your institution facilitate you in cognitive, social and emotional growth is Moderately, 2.71% of students express that the teaching and mentoring process in your institution facilitate you in cognitive, social and emotional growth is Marginally, 3.61% of students express that the teaching and mentoring process in your institution facilitate you in cognitive, social and emotional growth is Not at all.



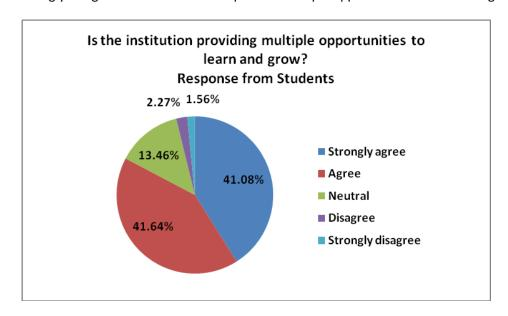
(c) The opinion of girl students in the institution for the question "Does the teaching and mentoring process in your institution facilitate you in cognitive, social and emotional growth?" is analyzed. The analysis of survey shows that 30.75% of students express that the teaching and mentoring process in your institution facilitate you in cognitive, social and emotional growth is Significantly, 46.26% of students express that the teaching and mentoring process in your institution facilitate you in cognitive, social and emotional growth is Very well, 17.65% of students express that the teaching and mentoring process in your institution facilitate you in cognitive, social and emotional growth is Moderately, 3.21% of students express that the teaching and mentoring process in your institution facilitate you in cognitive, social and emotional growth is Marginally, 2.14% of students express that the teaching and mentoring process in your institution facilitate you in cognitive, social and emotional growth is Not at all.



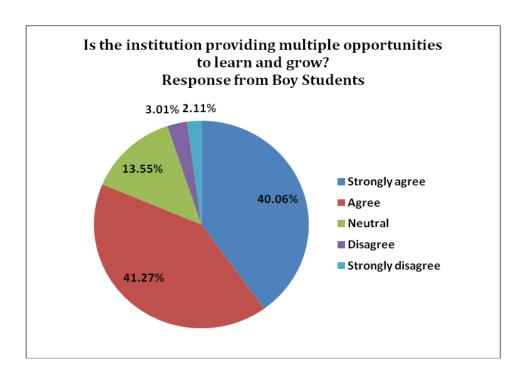
### 6. Is the institution providing multiple opportunities to learn and grow?

Is the institution providing multiple opportunities to learn and grow?									
Opinions	Boy	%	Girl	%	Total	%			
Strongly agree	133	40.06%	157	41.98	290	41.08%			
Agree	137	41.27%	157	41.98	294	41.64%			
Neutral	45	13.55%	50	13.37%	95	13.46%			
Disagree	10	3.01%	6	1.60%	16	2.27%			
Strongly disagree	7	2.11%	4	1.07%	11	1.56%			
Total	332	100%	374	100%	706	100%			

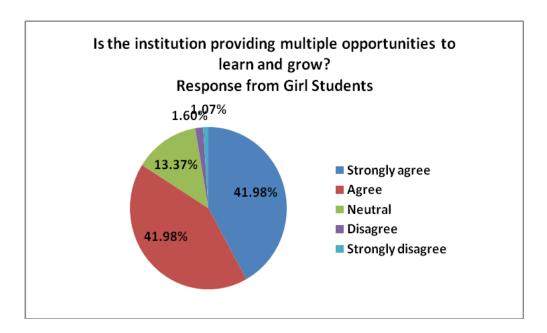
(a) The opinion of students in the institution for the question "Is the institution is providing multiple opportunities to learn and grow" analyzed. The analysis of survey shows that 41.08% of students strogly agree that the institution provide multiple opportunities to learn and grow, 41.64% of students agree that the institution provide multiple opportunities to learn and grow, 13.46% of students neutral that the institution provide multiple opportunities to learn and grow, 2.27% of students disagree that the institution provide multiple opportunities to learn and grow, 1.56% of students strongly disagree that the institution provide multiple opportunities to learn and grow.



(b) The opinion of boy students in the institution for the question "Is the institution is providing multiple opportunities to learn and grow" analyzed. The analysis of survey shows that 40.03% of students strogly agree that the institution provide multiple opportunities to learn and grow, 41.27% of students agree that the institution provide multiple opportunities to learn and grow, 13.55% of students neutral that the institution provide multiple opportunities to learn and grow, 3.01% of students disagree that the institution provide multiple opportunities to learn and grow, 2.11% of students strongly disagree that the institution provide multiple opportunities to learn and grow.



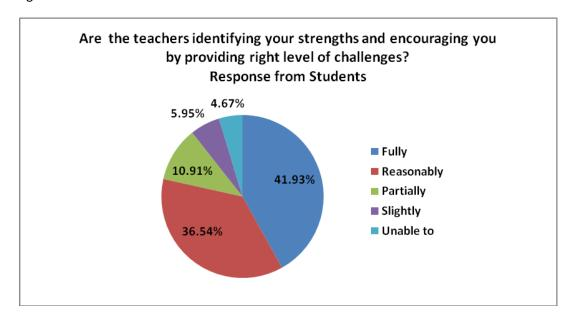
(c) The opinion of girl students in the institution for the question "Is the institution is providing multiple opportunities to learn and grow" analyzed. The analysis of survey shows that 41.98% of students strogly agree that the institution provide multiple opportunities to learn and grow, 41.98% of students agree that the institution provide multiple opportunities to learn and grow, 13.37% of students neutral that the institution provide multiple opportunities to learn and grow, 1.60% of students disagree that the institution provide multiple opportunities to learn and grow, 1.07% of students strongly disagree that the institution provide multiple opportunities to learn and grow.



7. Are the teachers identifying your strengths and encouraging you by providing right level of challenges?

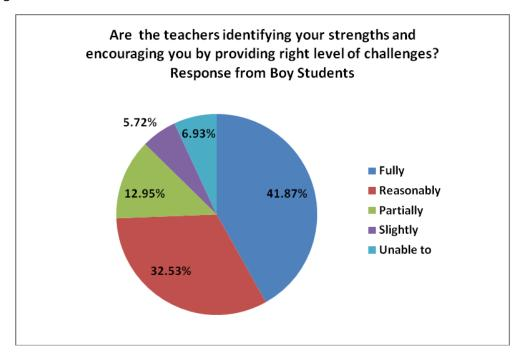
Are the teachers identifying your strengths and encouraging you by providing right level of challenges?									
Opinions	Boy	%	Girl	%	Total	%			
Fully	157	41.98	139	41.87	296	41.93%			
Reasonably	150	40.11%	108	32.53% 258 36.54%					
Partially	34	9.09%	43	12.95%	77	10.91%			
Slightly	23	6.15%	19	5.72%	42	5.95%			
Unable to	10	2.67%	23	6.93%	33	4.67%			
Total	332	100%	374	100%	706	100%			

(a) The opinion of the students in the institution for the question "Are the teachers identifying your strengths and encouraging you by providing right level of challenges?" is analyzed. The analysis of survey shows that 41.93% of students fully agree that the teachers identify the strengths of and encouriging them by proving right level of challenges. 36.54% of students reasonably agree that the teachers identify the strengths of and encouriging them by proving right level of challenges, 10.91% of students partially agree that the teachers identify the strengths of and encouriging them by proving right level of challenges, 5.95% of students slightly agree that the teachers identify the strengths of and encouriging them by proving right level of challenges, 4.67% of students partially agree that the teachers identify the strengths of and encouriging them by proving right level of challenges.

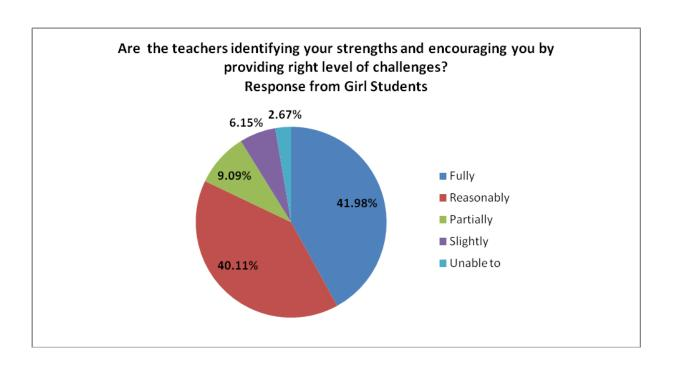


(b) The opinion of the boy students in the institution for the question "Are the teachers identifying your strengths and encouraging you by providing right level of challenges?" is analyzed. The analysis of survey shows that 41.87% of students fully agree that the teachers identify the strengths of and encouriging them by proving right level of challenges. 32.53% of students reasonably agree that the teachers identify the strengths of and encouriging them by proving right level of challenges, 12.95%

of students partially agree that the teachers identify the strengths of and encouriging them by proving right level of challenges, 5.72% of students slightly agree that the teachers identify the strengths of and encouriging them by proving right level of challenges, 6.93% of students partially agree that the teachers identify the strengths of and encouriging them by proving right level of challenges.



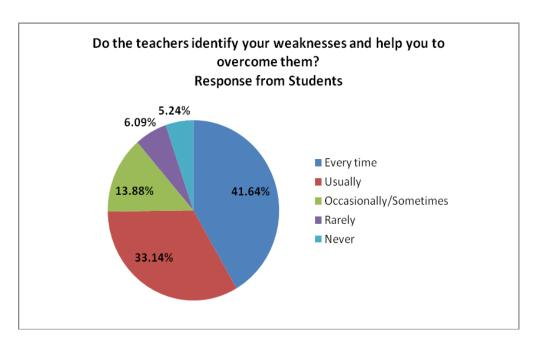
(c) The opinion of the girl students in the institution for the question "Are the teachers identifying your strengths and encouraging you by providing right level of challenges?" is analyzed. The analysis of survey shows that 41.98% of students fully agree that the teachers identify the strengths of and encouriging them by proving right level of challenges. 40.11% of students reasonably agree that the teachers identify the strengths of and encouriging them by proving right level of challenges, 9.09% of students partially agree that the teachers identify the strengths of and encouriging them by proving right level of challenges, 6.15% of students slightly agree that the teachers identify the strengths of and encouriging them by proving right level of challenges, 2.67% of students partially agree that the teachers identify the strengths of and encouriging them by proving right level of challenges.



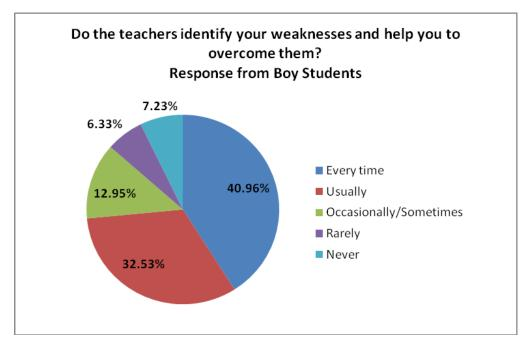
## 8. Do the teachers identify your weaknesses and help you to overcome them?

Do the teachers identify your weaknesses and help you to overcome them?								
Opinions	Boy	%	Girl	%	Total	%		
Every time	136	40.96%	158	42.25%	294	41.64%		
Usually	108	32.53%	126	33.69%	234	33.14%		
Occasionally/Sometimes	43	12.95%	55	14.71%	98	13.88%		
Rarely	21	6.33%	22	5.88%	43	6.09%		
Never	24	7.23%	13	3.48%	37	5.24%		
Total	332	100%	374	100%	706	100%		

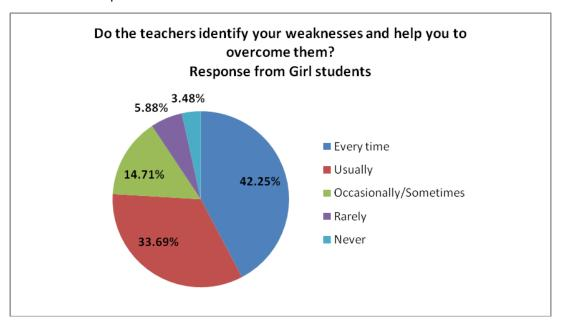
(a) The opinion of the students in the institution for the question "Do the teachers identify your weaknesses and help you to overcome them?" is analyzed. 41.64% of students conveyed that the teachers are able to identify the weaknesses and help them over come from weaknesses every time. 33.14% of students conveyed that the teachers are able to identify the weaknesses and help them over come from weaknesses usually. 13.88% of students conveyed that the teachers are able to identify the weaknesses and help them over come from weaknesses occasionally. 6.09% of students conveyed that the teachers are able to identify the weaknesses and help them over come from weaknesses rarely. 5.24% of students conveyed that the teachers are never able to identify the weaknesses and help them over come from weaknesses.



(b) The opinion of the boy students in the institution for the question "Do the teachers identify your weaknesses and help you to overcome them?" is analyzed. 30.96% of students conveyed that the teachers are able to identify the weaknesses and help them over come from weaknesses every time. 32.53% of students conveyed that the teachers are able to identify the weaknesses and help them over come from weaknesses usually. 12.95% of students conveyed that the teachers are able to identify the weaknesses and help them over come from weaknesses occasionally. 6.33% of students conveyed that the teachers are able to identify the weaknesses and help them over come from weaknesses rarely. 7.23% of students conveyed that the teachers are never able to identify the weaknesses and help them over come from weaknesses.



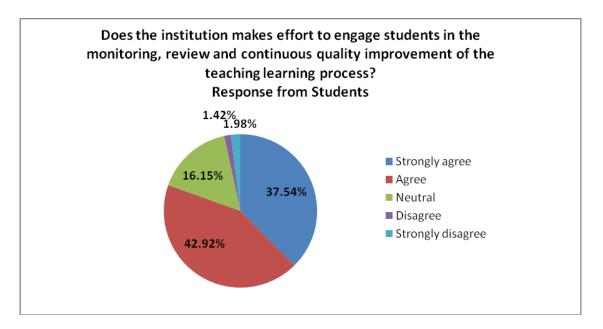
(c) The opinion of the girl students in the institution for the question "Do the teachers identify your weaknesses and help you to overcome them?" is analyzed. 42.25% of students conveyed that the teachers are able to identify the weaknesses and help them over come from weaknesses every time. 33.69% of students conveyed that the teachers are able to identify the weaknesses and help them over come from weaknesses usually. 14.71% of students conveyed that the teachers are able to identify the weaknesses and help them over come from weaknesses occasionally. 5.88% of students conveyed that the teachers are able to identify the weaknesses and help them over come from weaknesses rarely. 3.48% of students conveyed that the teachers are never able to identify the weaknesses and help them over come from weaknesses.



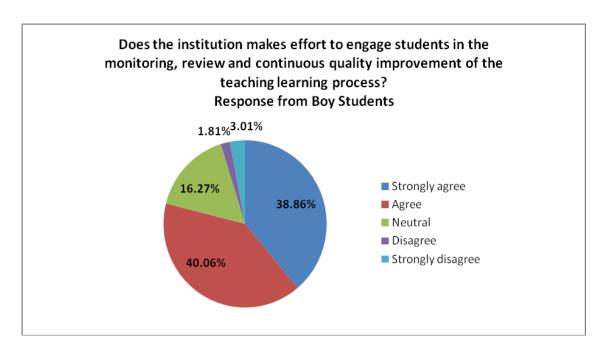
9. Does the institution makes effort to engage students in the monitoring, review and continuous quality improvement of the teaching learning process?

Does the institution makes effort to engage students in the monitoring, review and								
Opinions	Boy	%	Girl	%	Total	%		
Strongly agree	129	38.86%	136	36.36%	265	37.54%		
Agree	133	40.06%	170	45.45%	303	42.92%		
Neutral	54	16.27%	60	16.04%	114	16.15%		
Disagree	6	1.81%	4	1.07%	10	1.42%		
Strongly disagree	10	3.01%	4	1.07%	14	1.98%		
Total	332	100%	374	100%	706	100%		

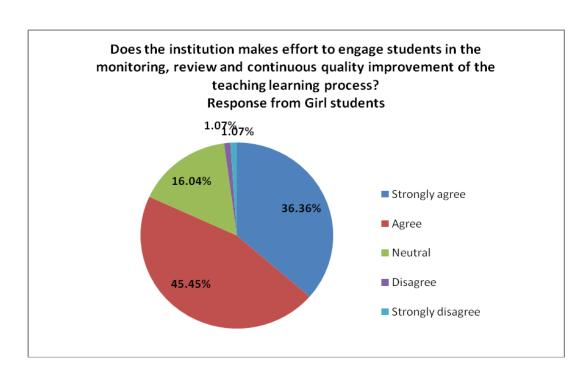
(a) The opinion of students in the campus for the question "Does the institution makes effort to engage students in the monitoring, review and continuous quality improvement of the teaching learning process?" is analyzed. The analysis of survey shows that 37.54% of students strongly agree that The institution makes effort to engage students in the monitoring, review and continuous quality improvement of the teaching learning process, 42.92% of students agree that the institution makes effort to engage students in the monitoring, review and continuous quality improvement of the teaching learning process, 16.15% of students are neutral that the institution makes effort to engage students in the monitoring, review and continuous quality improvement of the teaching learning process, 1.42% of students disagree that the institution makes effort to engage students in the monitoring, review and continuous quality improvement of the teaching learning process. 1.98% students strongly disagree that The institution makes effort to engage students in the monitoring, review and continuous quality improvement of the teaching learning process.



(b) The opinion of boy students in the campus for the question "Does the institution makes effort to engage students in the monitoring, review and continuous quality improvement of the teaching learning process?" is analyzed. The analysis of survey shows that 38.86% of students strongly agree that The institution makes effort to engage students in the monitoring, review and continuous quality improvement of the teaching learning process, 40.06% of students agree that the institution makes effort to engage students in the monitoring, review and continuous quality improvement of the teaching learning process, 16.27% of students are neutral that the institution makes effort to engage students in the monitoring, review and continuous quality improvement of the teaching learning process, 1.81% of students disagree that the institution makes effort to engage students in the monitoring, review and continuous quality improvement of the teaching learning process. 3.01% students strongly disagree that The institution makes effort to engage students in the monitoring, review and continuous quality improvement of the teaching learning process.



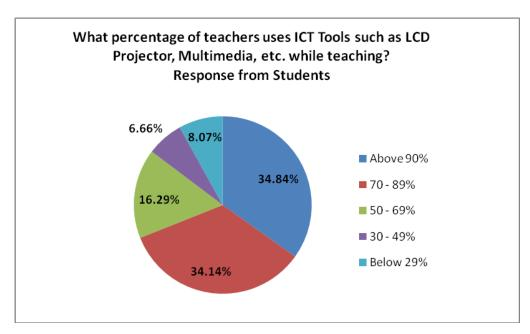
(c) The opinion of students in the campus for the question "Does the institution makes effort to engage students in the monitoring, review and continuous quality improvement of the teaching learning process?" is analyzed. The analysis of survey shows that 36.36% of students strongly agree that The institution makes effort to engage students in the monitoring, review and continuous quality improvement of the teaching learning process, 45.45% of students agree that the institution makes effort to engage students in the monitoring, review and continuous quality improvement of the teaching learning process, 16.04% of students are neutral that the institution makes effort to engage students in the monitoring, review and continuous quality improvement of the teaching learning process, 1.07% of students disagree that the institution makes effort to engage students in the monitoring, review and continuous quality improvement of the teaching learning process. 1.07% students strongly disagree that The institution makes effort to engage students in the monitoring, review and continuous quality improvement of the teaching learning process.



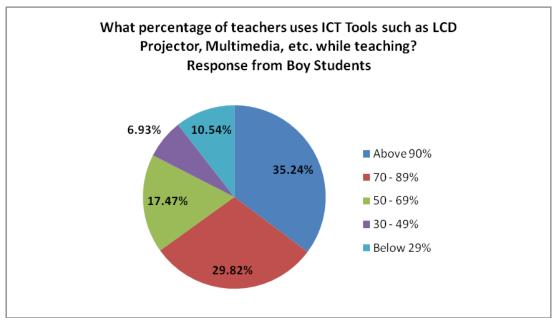
# 10. What percentage of teachers uses ICT Tools such as LCD Projector, Multimedia, etc. while teaching?

What percentage of teachers uses ICT Tools such as LCD Projector, Multimedia, etc. while teaching?							
Opinions	Boy	%	Girl	%	Total	%	
Above 90%	117	35.24%	129	34.49%	246	34.84%	
70 - 89%	99	29.82%	142	37.97%	241	34.14%	
50 - 69%	58	17.47%	57	15.24%	115	16.29%	
30 - 49%	23	6.93%	24	6.42%	47	6.66%	
Below 29%	35	10.54%	22	5.88%	57	8.07%	
Total	332	100%	374	100%	706	100%	

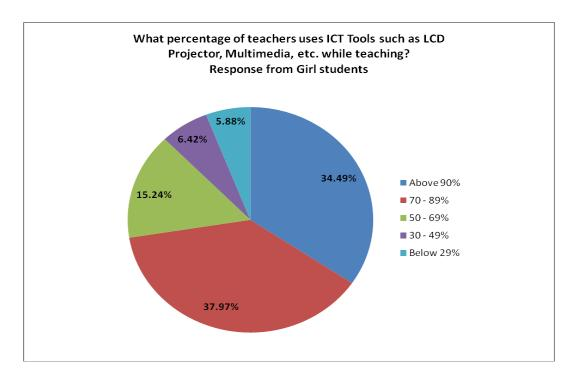
(a) The opinion of students in the campus for the question "What percentage of teachers uses ICT Tools such as LCD Projector, Multimedia, etc. while teaching?" is analyzed. The analysis of survey shows that 34.84% of students conveyed that above 90% percentage of teachers use ICT Tools such as LCD Projector, Multimedia, etc. while teaching, 34.14% of students conveyed that 70-89% percentage of teachers use ICT Tools such as LCD Projector, Multimedia, etc. while teaching, 16.29% of students conveyed that 50-69% percentage of teachers use ICT Tools such as LCD Projector, Multimedia, etc. while teaching, 6.66% of students conveyed that 30-49% percentage of teachers use ICT Tools such as LCD Projector, Multimedia, etc. while teaching. 8.07% students conveyed that below 29% percentage of teachers use ICT Tools such as LCD Projector, Multimedia, etc. while teaching.



(b) The opinion of boy students in the campus for the question "What percentage of teachers uses ICT Tools such as LCD Projector, Multimedia, etc. while teaching?" is analyzed. The analysis of survey shows that 35.24% of students conveyed that above 90% percentage of teachers use ICT Tools such as LCD Projector, Multimedia, etc. while teaching, 29.82% of students conveyed that 70-89% percentage of teachers use ICT Tools such as LCD Projector, Multimedia, etc. while teaching, 17.47% of students conveyed that 50-69% percentage of teachers use ICT Tools such as LCD Projector, Multimedia, etc. while teaching, 6.93% of students conveyed that 30-49% percentage of teachers use ICT Tools such as LCD Projector, Multimedia, etc. while teaching. 10.54% students conveyed that below 29% percentage of teachers use ICT Tools such as LCD Projector, Multimedia, etc. while teaching.



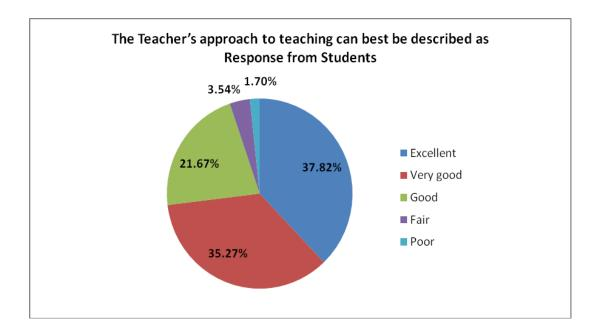
(c) The opinion of girl students in the campus for the question "What percentage of teachers uses ICT Tools such as LCD Projector, Multimedia, etc. while teaching?" is analyzed. The analysis of survey shows that 34.49% of students conveyed that above 90% percentage of teachers use ICT Tools such as LCD Projector, Multimedia, etc. while teaching, 37.97% of students conveyed that 70-89% percentage of teachers use ICT Tools such as LCD Projector, Multimedia, etc. while teaching, 15.24% of students conveyed that 50-69% percentage of teachers use ICT Tools such as LCD Projector, Multimedia, etc. while teaching, 6.42% of students conveyed that 30-49% percentage of teachers use ICT Tools such as LCD Projector, Multimedia, etc. while teaching. 5.88% students conveyed that below 29% percentage of teachers use ICT Tools such as LCD Projector, Multimedia, etc. while teaching.



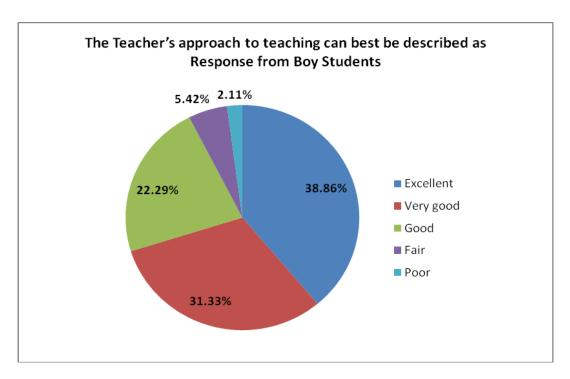
### 11. The Teacher's approach to teaching can best be described as

The Teacher's approach to teaching can best be described as								
Opinions	Boy	%	Girl	%	Total	%		
Excellent	129	38.86%	138	36.90%	267	37.82%		
Very good	104	31.33%	145	38.77%	249	35.27%		
Good	74	22.29%	79	21.12%	153	21.67%		
Fair	18	5.42%	7	1.87%	25	3.54%		
Poor	7	2.11%	5	1.34	12	1.70%		
Total	332	100%	374	100%	706	100%		

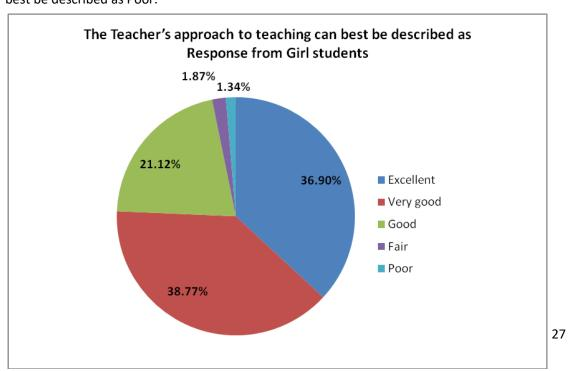
(a) The opinion of students in the campus for the question "The Teacher's approach to teaching can best be described as" is analyzed. The analysis of survey shows that 37.82% of students conveyed that The Teacher's approach to teaching can best be described as Excellent, 35.27% of students conveyed that The Teacher's approach to teaching can best be described as Very good, 21.67% of students conveyed that The Teacher's approach to teaching can best be described as Good, 3.54% of students conveyed that The Teacher's approach to teaching can best be described as Fair. 1.70% students conveyed that The Teacher's approach to teaching can best be described as Poor.



(b) The opinion of Boy students in the campus for the question "The Teacher's approach to teaching can best be described as" is analyzed. The analysis of survey shows that 38.86% of students conveyed that The Teacher's approach to teaching can best be described as Excellent, 31.33% of students conveyed that The Teacher's approach to teaching can best be described as Very good, 22.29% of students conveyed that The Teacher's approach to teaching can best be described as Good, 5.42% of students conveyed that The Teacher's approach to teaching can best be described as Fair. 2.11% students conveyed that The Teacher's approach to teaching can best be described as Poor.



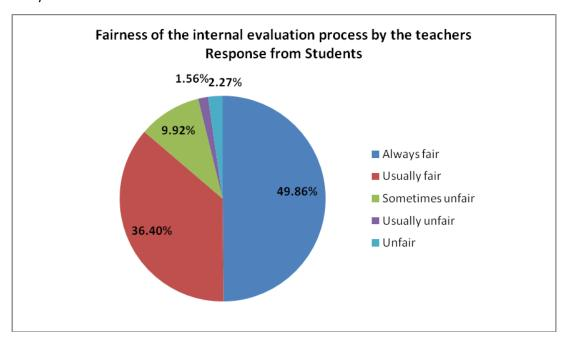
(c) The opinion of Girl students in the campus for the question "The Teacher's approach to teaching can best be described as" is analyzed. The analysis of survey shows that 36.90% of students conveyed that The Teacher's approach to teaching can best be described as Excellent, 38.77% of students conveyed that The Teacher's approach to teaching can best be described as Very good, 21.12% of students conveyed that The Teacher's approach to teaching can best be described as Good, 1.87% of students conveyed that The Teacher's approach to teaching can best be described as Fair. 1.34% students conveyed that The Teacher's approach to teaching can best be described as Poor.



#### 12. Fairness of the internal evaluation process by the teachers

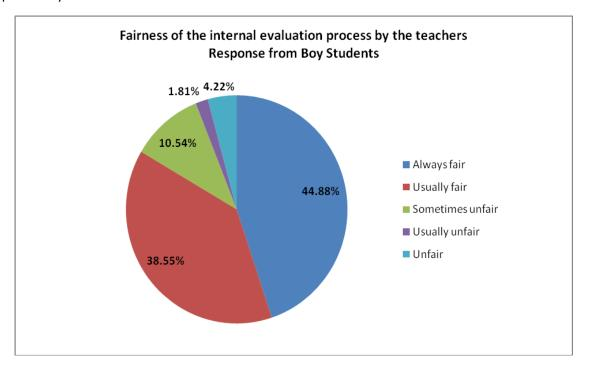
Fairness of the internal evaluation process by the teachers								
Opinions	Boy	%	Girl	%	Total	%		
Always fair	149	44.88%	203	54.28%	352	49.66%		
Usually fair	128	38.55%	129	34.49%	257	36.40%		
Sometimes unfair	35	10.54%	35	9.36%	70	9.92%		
Usually unfair	6	1.81%	5	1.34%	11	1.56%		
Unfair	14	4.22%	2	0.53%	16	2.27%		
Total	332	100%	374	100%	706	100%		

(a) The opinion of students in the campus for the question "Fairness of the internal evaluation process by the teachers" is analyzed. The analysis of survey shows that 49.66% of students conveyed that Fairness of the internal evaluation process by the teachers was Always fair, 36.40% of students conveyed that Fairness of the internal evaluation process by the teachers was Usually fair, 9.92% of students conveyed that The Fairness of the internal evaluation process by the teachers was Sometimes unfair, 1.56% of students conveyed that Fairness of the internal evaluation process by the teachers was Usually unfair, 2.27% students conveyed that Fairness of the internal evaluation process by the teachers was unfair.

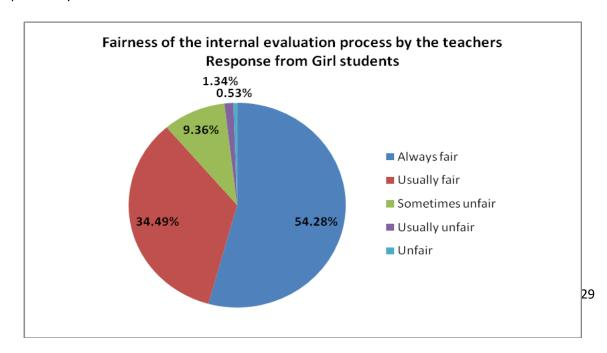


(b) The opinion of Boy students in the campus for the question "Fairness of the internal evaluation process by the teachers" is analyzed. The analysis of survey shows that 44.88% of students conveyed that Fairness of the internal evaluation process by the teachers was Always fair, 38.55% of students conveyed that Fairness of the internal evaluation process by the teachers was Usually fair, 10.54% of students conveyed that The Fairness of the internal evaluation process by the teachers was Sometimes unfair, 1.81% of students conveyed that Fairness of the internal evaluation process

by the teachers was Usually unfair, 4.22% students conveyed that Fairness of the internal evaluation process by the teachers was unfair.



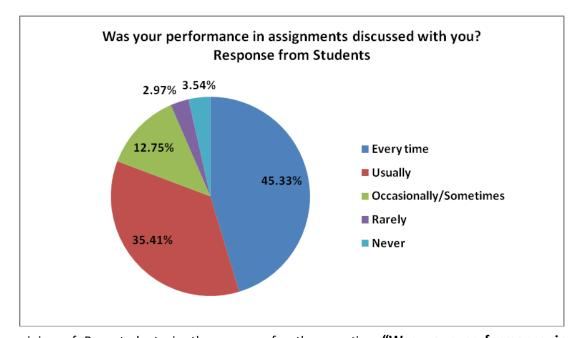
(c) The opinion of Girl students in the campus for the question "Fairness of the internal evaluation process by the teachers" is analyzed. The analysis of survey shows that 54.28% of students conveyed that Fairness of the internal evaluation process by the teachers was Always fair, 34.49% of students conveyed that Fairness of the internal evaluation process by the teachers was Usually fair, 9.36% of students conveyed that The Fairness of the internal evaluation process by the teachers was Sometimes unfair, 1.34% of students conveyed that Fairness of the internal evaluation process by the teachers was Usually unfair, 0.53% students conveyed that Fairness of the internal evaluation process by the teachers was unfair.



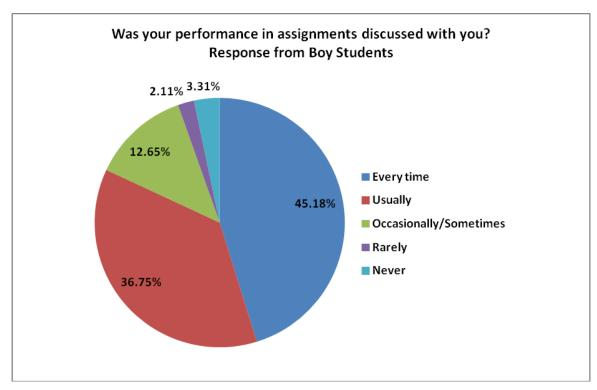
### 13. Was your performance in assignments discussed with you?

Was your performance in assignments discussed with you?						
Opinions	Boy	%	Girl	%	Total	%
Every time	150	45.18%	170	45.45%	320	45.33%
Usually	122	36.75%	128	34.22%	250	35.41%
Occasionally/Sometimes	42	12.65%	48	12.83%	90	12.75%
Rarely	7	2.11%	14	3.74%	21	2.97%
Never	11	3.31%	14	3.74%	25	3.54%
Total	332	100%	374	100%	706	100%

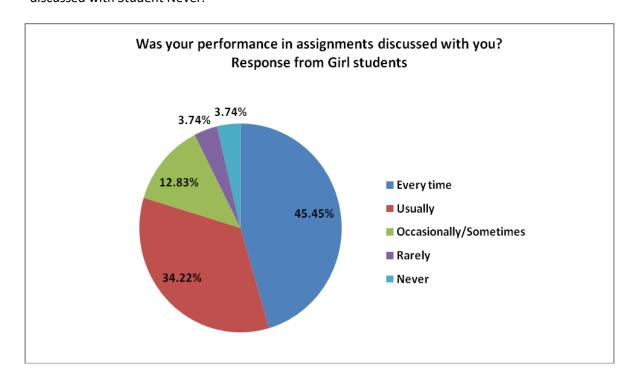
(a) The opinion of students in the campus for the question "Was your performance in assignments discussed with you?" is analyzed. The analysis of survey shows that 45.33% of students conveyed that Was your performance in assignments discussed with Student Every time, 35.41% of students conveyed that Was your performance in assignments discussed with Student Usually, 12.75% of students conveyed that Was your performance in assignments discussed with Student Occasionally/Somtimes, 2.97% of students conveyed that Was your performance in assignments discussed with Student Rarely, 3.54% students conveyed that Was your performance in assignments discussed with Student Never.



(b) The opinion of Boy students in the campus for the question "Was your performance in assignments discussed with you?" is analyzed. The analysis of survey shows that 45.18% of students conveyed that Was your performance in assignments discussed with Student Every time, 36.75% of students conveyed that Was your performance in assignments discussed with Student Usually, 12.65% of students conveyed that Was your performance in assignments discussed with Student Occasionally/Somtimes, 2.11% of students conveyed that Was your performance in assignments discussed with Student Rarely, 3.31% students conveyed that Was your performance in assignments discussed with Student Never.



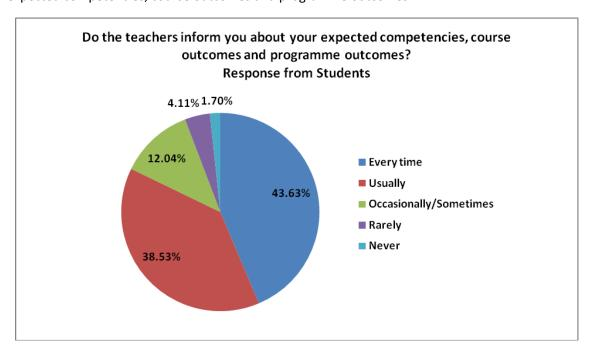
(c) The opinion of girl students in the campus for the question "Was your performance in assignments discussed with you?" is analyzed. The analysis of survey shows that 45.45% of students conveyed that Was your performance in assignments discussed with Student Every time, 34.22% of students conveyed that Was your performance in assignments discussed with Student Usually, 12.83% of students conveyed that Was your performance in assignments discussed with Student Occasionally/Somtimes, 3.74% of students conveyed that Was your performance in assignments discussed with Student Rarely, 3.74% students conveyed that Was your performance in assignments discussed with Student Never.



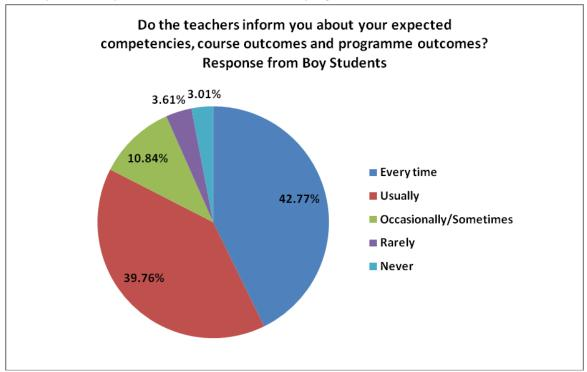
# 14. Do the teachers inform you about your expected competencies, course outcomes and programme outcomes?

Do the teachers inform you about your expected competencies, course outcomes and programme outcomes?						
Opinions	Boy	%	Girl	%	Total	%
Every time	142	42.77%	166	44.39%	308	43.63%
Usually	132	39.76%	143	37.43%	272	38.53%
Occasionally/Sometimes	36	10.84%	49	13.10%	85	12.04%
Rarely	12	3.61%	17	4.55%	29	4.11%
Never	10	3.01%	2	0.53%	12	1.70%
Total	332	100%	374	100%	706	100%

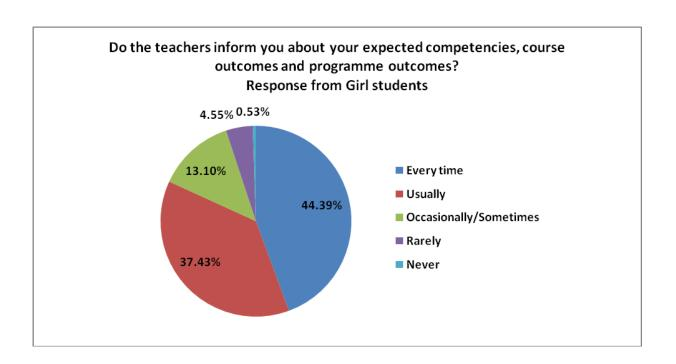
(a) The opinion of students in the campus for the question "Do the teachers inform you about your expected competencies, course outcomes and programme outcomes?" is analyzed. The analysis of survey shows that 43.63% of students conveyed that teachers inform students about expected competencies, course outcomes and programme outcomes every time, 38.53% of students conveyed that teachers inform students about expected competencies, course outcomes and programme outcomes usually, 12.04% of students conveyed that teachers inform students about expected competencies, course outcomes and programme outcomes sometimes, 4.11% of students conveyed that teachers inform students about expected competencies, course outcomes and programme outcomes rarely. 1.70% students conveyed that teachers never inform students about expected competencies, course outcomes and programme outcomes.



(b) The opinion of Boy students in the campus for the question "Do the teachers inform you about your expected competencies, course outcomes and programme outcomes?" is analyzed. The analysis of survey shows that 42.77% of students conveyed that teachers inform students about expected competencies, course outcomes and programme outcomes every time, 39.76% of students conveyed that teachers inform students about expected competencies, course outcomes and programme outcomes usually, 10.84% of students conveyed that teachers inform students about expected competencies, course outcomes and programme outcomes sometimes, 3.61% of students conveyed that teachers inform students about expected competencies, course outcomes and programme outcomes never inform students about expected competencies, course outcomes and programme outcomes.



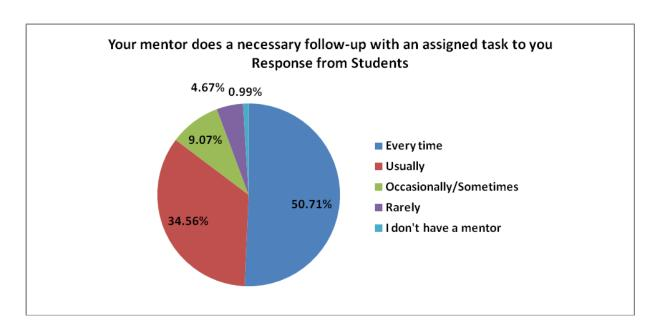
(c) The opinion of Girl students in the campus for the question "Do the teachers inform you about your expected competencies, course outcomes and programme outcomes?" is analyzed. The analysis of survey shows that 44.39% of students conveyed that teachers inform students about expected competencies, course outcomes and programme outcomes every time, 37.43% of students conveyed that teachers inform students about expected competencies, course outcomes and programme outcomes usually, 13.10% of students conveyed that teachers inform students about expected competencies, course outcomes and programme outcomes sometimes, 4.55% of students conveyed that teachers inform students about expected competencies, course outcomes and programme outcomes rarely. 0.53% students conveyed that teachers never inform students about expected competencies, course outcomes and programme outcomes.



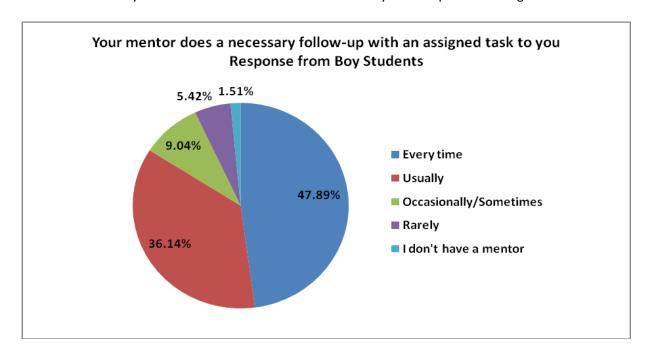
## 15. Your mentor does a necessary follow-up with an assigned task to you.

Your mentor does a necessary follow-up with an assigned task to you.						
Opinions	Boy	%	Girl	%	Total	%
Every time	159	47.89%	199	53.21%	358	50.71%
Usually	120	36.14%	124	33.16%	244	34.56%
Occasionally/Sometimes	30	9.04%	34	9.09%	64	9.07%
Rarely	18	5.42%	15	4.01%	33	4.67%
I don't have a mentor	5	1.51%	2	0.53%	7	0.99%
Total	332	100%	374	100%	706	100%

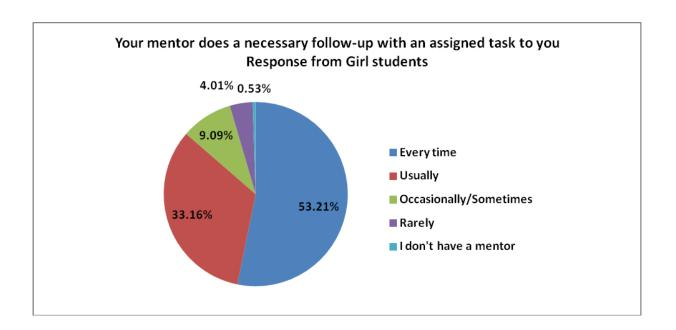
(a) The opinion of students in the campus for the question "Your mentor does a necessary follow-up with an assigned task to you" is analyzed. The analysis of survey shows that 50.71% of students conveyed that mentor does a necessary follow-up with an assigned task every time, 34.56% of students conveyed that mentor does a necessary follow-up with an assigned task usually, 9.07% of students conveyed that mentor does a necessary follow-up with an assigned task sometimes, 4.67% of students conveyed that mentor does a necessary follow-up with an assigned task rarely. 0.99% students conveyed that the never mentor does a necessary follow-up with an assigned task.



(b) The opinion of Boy students in the campus for the question "Your mentor does a necessary follow-up with an assigned task to you" is analyzed. The analysis of survey shows that 47.89% of students conveyed that mentor does a necessary follow-up with an assigned task every time, 36.14% of students conveyed that mentor does a necessary follow-up with an assigned task usually, 9.04% of students conveyed that mentor does a necessary follow-up with an assigned task sometimes, 5.42% of students conveyed that mentor does a necessary follow-up with an assigned task rarely. 1.51% students conveyed that the never mentor does a necessary follow-up with an assigned task.



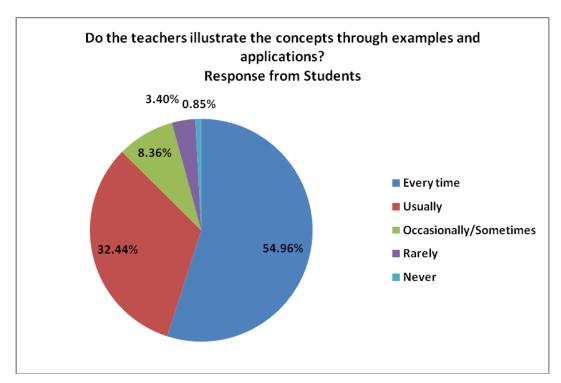
(c) The opinion of girl students in the campus for the question "Your mentor does a necessary follow-up with an assigned task to you" is analyzed. The analysis of survey shows that 53.21% of students conveyed that mentor does a necessary follow-up with an assigned task every time, 33.16% of students conveyed that mentor does a necessary follow-up with an assigned task usually, 9.09% of students conveyed that mentor does a necessary follow-up with an assigned task sometimes, 4.01% of students conveyed that mentor does a necessary follow-up with an assigned task rarely. 0.53% students conveyed that the never mentor does a necessary follow-up with an assigned task.



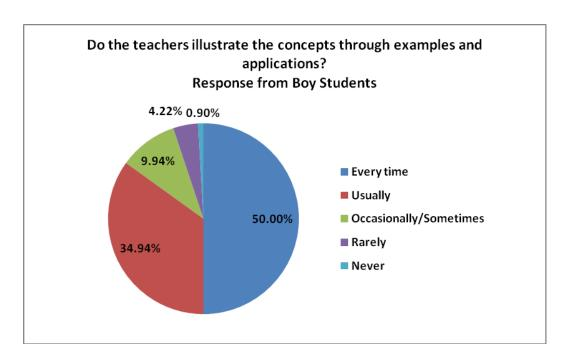
## 16. Do the teachers illustrate the concepts through examples and applications?

Do the teachers illustrate the concepts through examples and applications?						
Opinions	Boy	%	Girl	%	Total	%
Every time	166	50.00%	222	59.36%	388	54.96%
Usually	116	34.94%	113	30.21%	229	32.44%
Occasionally/Sometimes	33	9.94%	26	6.95%	59	8.36%
Rarely	14	4.22%	10	2.67%	24	3.40%
Never	3	0.90%	3	0.80%	6	0.85%
Total	332	100%	374	100%	706	100%

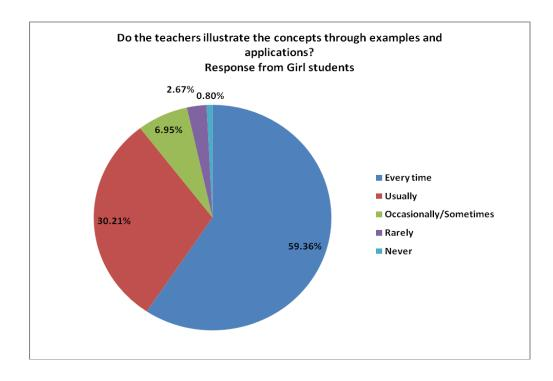
(a) The opinion of students in the campus for the question "Do the teachers illustrate the concepts through examples and applications?" is analyzed. The analysis of survey shows that 54.96% of students conveyed that The teachers illustrate the concepts through examples and applications every time, 32.44% of students conveyed that The teachers illustrate the concepts through examples and applications usually, 8.36% of students conveyed that The teachers illustrate the concepts through examples and applications sometimes, 3.40% of students conveyed that The teachers illustrate the concepts through examples and applications rarely. 0.85% students conveyed that the teachers never illustrate the concepts through examples and applications.



(b) The opinion of boy students in the campus for the question "Do the teachers illustrate the concepts through examples and applications?" is analyzed. The analysis of survey shows that 50.00% of students conveyed that The teachers illustrate the concepts through examples and applications every time, 34.94% of students conveyed that The teachers illustrate the concepts through examples and applications usually, 9.94% of students conveyed that The teachers illustrate the concepts through examples and applications sometimes, 4.22% of students conveyed that The teachers illustrate the concepts through examples and applications rarely. 0.90 % students conveyed that the teachers never illustrate the concepts through examples and applications.



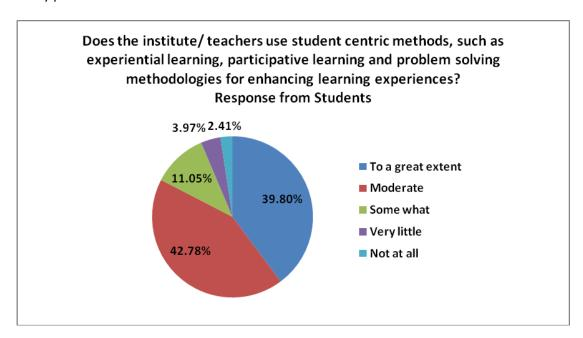
(c) The opinion of students in the campus for the question "Do the teachers illustrate the concepts through examples and applications?" is analyzed. The analysis of survey shows that 59.36% of students conveyed that The teachers illustrate the concepts through examples and applications every time, 30.21% of students conveyed that The teachers illustrate the concepts through examples and applications usually, 6.95% of students conveyed that The teachers illustrate the concepts through examples and applications sometimes, 2.67% of students conveyed that The teachers illustrate the concepts through examples and applications rarely. 0.80% students conveyed that the teachers never illustrate the concepts through examples and applications.



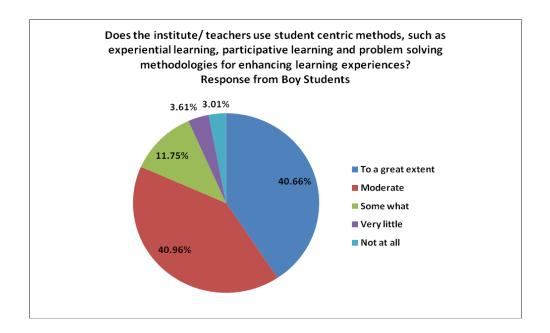
17. Does the institute/ teachers use student centric methods, such as experiential learning, participative learning and problem solving methodologies for enhancing learning experiences?

Does the institute/ teachers use student centric methods, such as experiential learning, participative learning and problem solving methodologies for enhancing learning experiences?						
Opinions	Boy	%	Girl	%	Total	%
To a great extent	135	40.66%	146	39.04%	281	39.80%
Moderate	136	40.96%	166	44.39%	302	42.78%
Some what	39	11.75%	39	10.43%	78	11.05%
Very little	12	3.61%	16	4.28%	28	3.97%
Not at all	10	3.01%	7	1.87%	17	2.41%
Total	332	100%	374	100%	706	100%

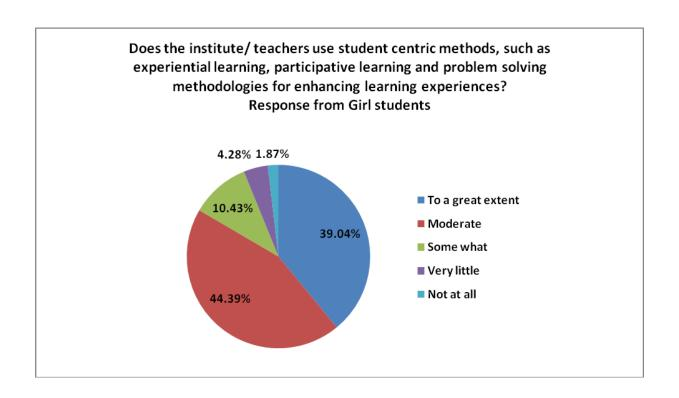
(a) The opinion of students in the campus for the question "Does the institute/ teachers use student centric methods, such as experiential learning, participative learning and problem solving methodologies for enhancing learning experiences?" is analyzed. The analysis of survey shows that 39.80% of students conveyed that The institute/ teachers use student centric methods is good, 42.78% of students conveyed that The institute/ teachers use student centric methods is moderate, 11.05% of students conveyed that The institute/ teachers use student centric methods is just satisfactory, 3.97% of students conveyed that The institute/ teachers use student centric methods is not satisfactory. 2.41% students conveyed that The institute/ teachers use student centric methods is very poor.



(b) The opinion of boy students in the campus for the question "Does the institute/ teachers use student centric methods, such as experiential learning, participative learning and problem solving methodologies for enhancing learning experiences?" is analyzed. The analysis of survey shows that 40.66% of students conveyed that The institute/ teachers use student centric methods is good, 40.96% of students conveyed that The institute/ teachers use student centric methods is moderate, 11.75% of students conveyed that The institute/ teachers use student centric methods is just satisfactory, 3.61% of students conveyed that The institute/ teachers use student centric methods is not satisfactory. 3.01% students conveyed that The institute/ teachers use student centric methods is very poor.



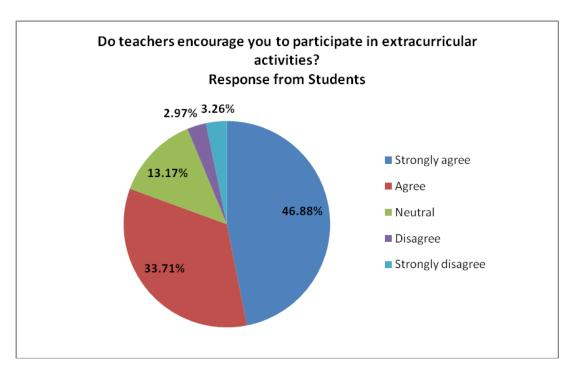
(c) The opinion of Girl students in the campus for the question "Does the institute/ teachers use student centric methods, such as experiential learning, participative learning and problem solving methodologies for enhancing learning experiences?" is analyzed. The analysis of survey shows that 39.04% of students conveyed that The institute/ teachers use student centric methods is good, 44.39% of students conveyed that The institute/ teachers use student centric methods is moderate, 10.43% of students conveyed that The institute/ teachers use student centric methods is just satisfactory, 4.28% of students conveyed that The institute/ teachers use student centric methods is not satisfactory. 1.87% students conveyed that The institute/ teachers use student centric methods is very poor.



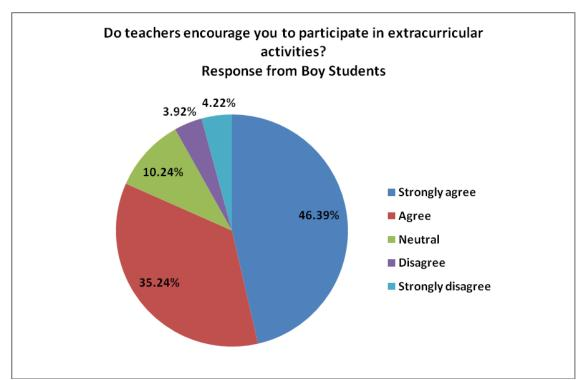
## 18. Do teachers encourage you to participate in extracurricular activities?

Do teachers encourage you to participate in extracurricular activities?						
Opinions	Boy	%	Girl	%	Total	%
Strongly agree	154	46.39%	177	47.33%	331	46.88%
Agree	117	35.24%	121	32.35%	238	33.71%
Neutral	34	10.24%	59	15.78%	93	13.17%
Disagree	13	3.92%	8	2.14%	21	2.97%
Strongly disagree	14	4.22%	9	2.41%	23	3.26%
Total	332	100%	374	100%	706	100%

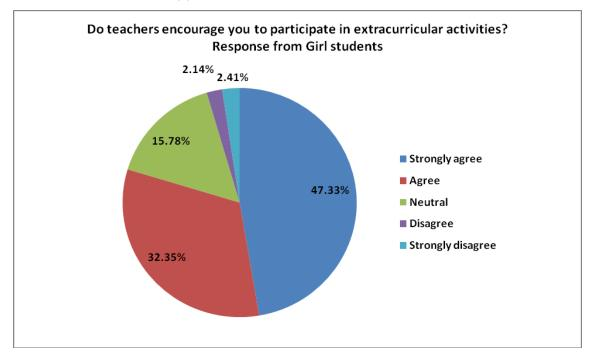
(a) The opinion of students in the campus for the question "Do teachers encourage you to participate in extracurricular activities?" is analyzed. The analysis of survey shows that 46.88% of students conveyed that the Teachers encourage them to participate in extracurricular activities is good, 33.71% of students conveyed that the Teachers encourage them to participate in extracurricular activities is sometimes effective, 13.17% of students conveyed that the Teachers encourage them to participate in extracurricular activities is just satisfactory, 2.97% of students conveyed that the Teachers encourage them to participate in extracurricular activities is not satisfactory. 3.26% students conveyed that the Teachers encourage them to participate in extracurricular activities is very poor.



(b) The opinion of boy students in the campus for the question "Do teachers encourage you to participate in extracurricular activities?" is analyzed. The analysis of survey shows that 46.39% of students conveyed that the Teachers encourage them to participate in extracurricular activities is good, 35.24% of students conveyed that the Teachers encourage them to participate in extracurricular activities is sometimes effective, 10.24% of students conveyed that the Teachers encourage them to participate in extracurricular activities is just satisfactory, 3.92% of students conveyed that the Teachers encourage them to participate in extracurricular activities is not satisfactory. 4.22% students conveyed that the Teachers encourage them to participate in extracurricular activities is very poor.



(c) The opinion of girl students in the campus for the question "Do teachers encourage you to participate in extracurricular activities?" is analyzed. The analysis of survey shows that 47.33% of students conveyed that the Teachers encourage them to participate in extracurricular activities is good, 32.35% of students conveyed that the Teachers encourage them to participate in extracurricular activities is sometimes effective, 15.78% of students conveyed that the Teachers encourage them to participate in extracurricular activities is just satisfactory, 2.14% of students conveyed that the Teachers encourage them to participate in extracurricular activities is not satisfactory. 2.41% students conveyed that the Teachers encourage them to participate in extracurricular activities is very poor.

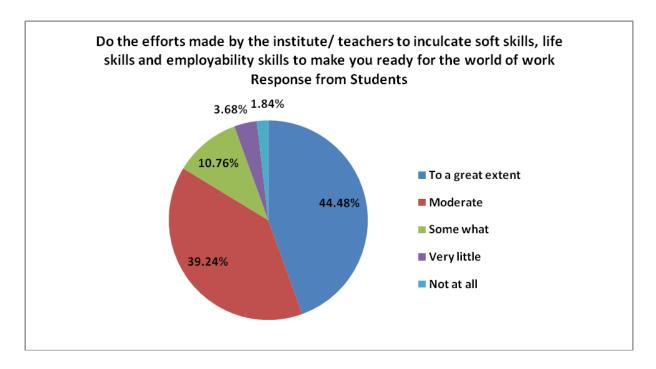


19. Do the efforts made by the institute/ teachers to inculcate soft skills, life skills and employability skills to make you ready for the world of work?

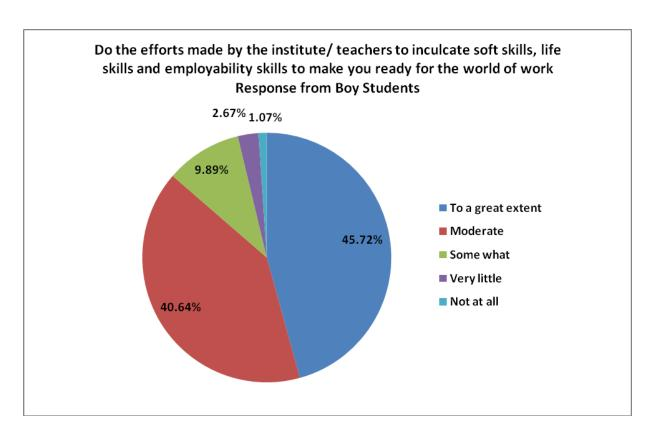
Do the efforts made by the institute/ teachers to inculcate soft skills, life skills and employability skills to make you ready for the world of work?						
Opinions	Boy	%	Girl	%	Total	%
To a great extent	143	43.07%	171	45.72%	314	44.48%
Moderate	125	37.65%	152	40.64%	277	39.24%
Some what	39	11.75%	37	9.89%	76	10.76%
Very little	16	4.82%	10	2.67%	26	3.68%
Not at all	9	2.71%	4	1.07%	13	1.84%
Total	332	100%	374	100%	706	100%

(a) The opinion of boy students in the campus for the question "Do the efforts made by the institute/ teachers to inculcate soft skills, life skills and employability skills to make you ready for the world

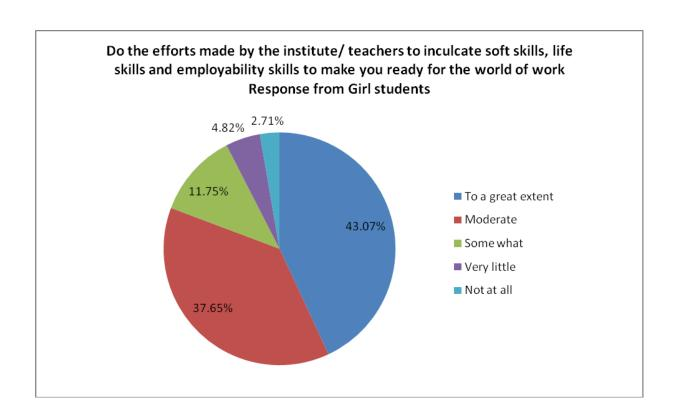
of work?" is analyzed. The analysis of survey shows that 44.48% of students conveyed that the Efforts are made by the institute/ teachers to inculcate soft skills, life skills and employability skills is good, 39.24% of students conveyed that the efforts are made by the institute/ teachers to inculcate soft skills, life skills and employability skills is sometimes effective, 10.76% of students conveyed that the efforts are made by the institute/ teachers to inculcate soft skills, life skills and employability skills is just satisfactory, 3.68% of students conveyed that the efforts are made by the institute/ teachers to inculcate soft skills, life skills and employability skills is not satisfactory. 1.84% students conveyed that the efforts are made by the institute/ teachers to inculcate soft skills, life skills and employability skills is very poor.



(b) The opinion of boy students in the campus for the question "Does the efforts are made by the institute/ teachers to inculcate soft skills, life skills and employability skills to make you ready for the world of work?" is analyzed. The analysis of survey shows that 45.72% of students conveyed that the Efforts are made by the institute/ teachers to inculcate soft skills, life skills and employability skills is good, 40.64% of students conveyed that the efforts are made by the institute/ teachers to inculcate soft skills, life skills and employability skills is sometimes effective, 9.89% of students conveyed that the efforts are made by the institute/ teachers to inculcate soft skills, life skills and employability skills is just satisfactory, 2.67% of students conveyed that the efforts are made by the institute/ teachers to inculcate soft skills, life skills and employability skills is not satisfactory. 1.07% students conveyed that the efforts are made by the institute/ teachers to inculcate soft skills, life skills and employability skills is very poor.



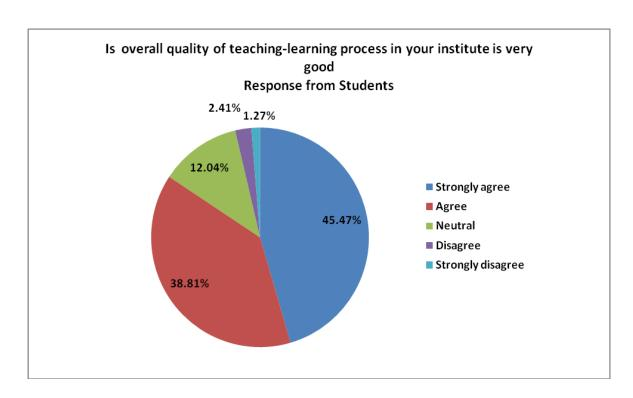
(c) The opinion of girl students in the campus for the question "Does the efforts are made by the institute/ teachers to inculcate soft skills, life skills and employability skills to make you ready for the world of work?" is analyzed. The analysis of survey shows that 43.07% of students conveyed that the Efforts are made by the institute/ teachers to inculcate soft skills, life skills and employability skills is good, 37.65% of students conveyed that the efforts are made by the institute/ teachers to inculcate soft skills, life skills and employability skills is sometimes effective, 11.75% of students conveyed that the efforts are made by the institute/ teachers to inculcate soft skills, life skills and employability skills is just satisfactory, 4.82% of students conveyed that the efforts are made by the institute/ teachers to inculcate soft skills, life skills and employability skills is not satisfactory. 2.71% students conveyed that the efforts are made by the institute/ teachers to inculcate soft skills, life skills and employability skills is very poor.



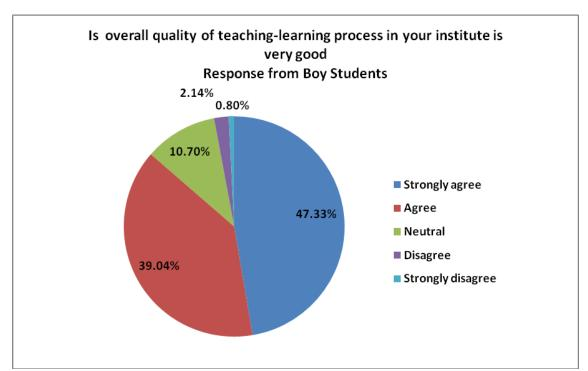
## 20. Is overall quality of teaching-learning process in your institute is very good?

Is overall quality of teaching-learning process in your institute is very good?						
Opinions	Boy	%	Girl	%	Total	%
Strongly agree	144	43.37%	177	47.33%	321	45.47%
Agree	128	38.55%	146	39.04%	274	38.81%
Neutral	45	13.55%	40	10.70%	85	12.04%
Disagree	9	2.71%	8	2.14%	17	2.41%
Strongly disagree	6	1.81%	3	0.80%	9	1.27%
Total	332	100%	374	100%	706	100%

(a) The opinion of the students in the campus for the question "Is overall quality of teaching-learning process in your institute is very good?" is analyzed. The analysis of survey shows that 45.47% of students conveyed that the overall quality of teaching learning process is good, 38.81% of students conveyed that the overall quality of teaching learning process is sometimes effective, 12.04% of students conveyed that the overall quality of teaching learning process is just satisfactory, 2.41% of students conveyed that the overall quality of teaching learning process is not satisfactory. 1.27% students conveyed that the overall quality of teaching learning process is very poor.



(b) The opinion of the Boy students in the campus for the question "Is overall quality of teaching-learning process in your institute is very good?" is analyzed. The analysis of survey shows that 47.33% of students conveyed that the overall quality of teaching learning process is good, 39.04% of students conveyed that the overall quality of teaching learning process is sometimes effective, 10.70% of students conveyed that the overall quality of teaching learning process is just satisfactory, 2.14% of students conveyed that the overall quality of teaching learning process is not satisfactory. 0.80% students conveyed that the overall quality of teaching learning process is very poor.



(c) The opinion of the girl students in the campus for the question "Is overall quality of teaching-learning process in your institute is very good?" is analyzed. The analysis of survey shows that 43.37% of students conveyed that the overall quality of teaching learning process is good, 38.55% of students conveyed that the overall quality of teaching learning process is sometimes effective, 13.55% of students conveyed that the overall quality of teaching learning process is just satisfactory, 2.71% of students conveyed that the overall quality of teaching learning process is not satisfactory. 1.81% students conveyed that the overall quality of teaching learning process is very poor.

